

# **Iowa Department of Justice Victim Assistance Section**

**Annual Grant Program Report State Fiscal Year 2024** 

**January 13, 2025** 

## **Table of Contents**

| I.   | MISSION STATEMENT.  | 4 |
|------|---|---|
| II.  | TABLE OF ORGANIZATION.  | 4 |
| III. | GRANT PROGRAM SUMMARY, STATISTICS, AND SOURCES AND USES OF FUNDS. |   |
| IV.  | GRANT-FUNDED OUT-OF-STATE TRAVEL EXPENSES FOR SFY 24              | 8 |
| V.   | GRANT-FUNDED OVERTIME FOR SFY 24.                                 | 8 |
| VI.  | GRANT-FUNDED BONUSES FOR SFY 24.                                  | 8 |

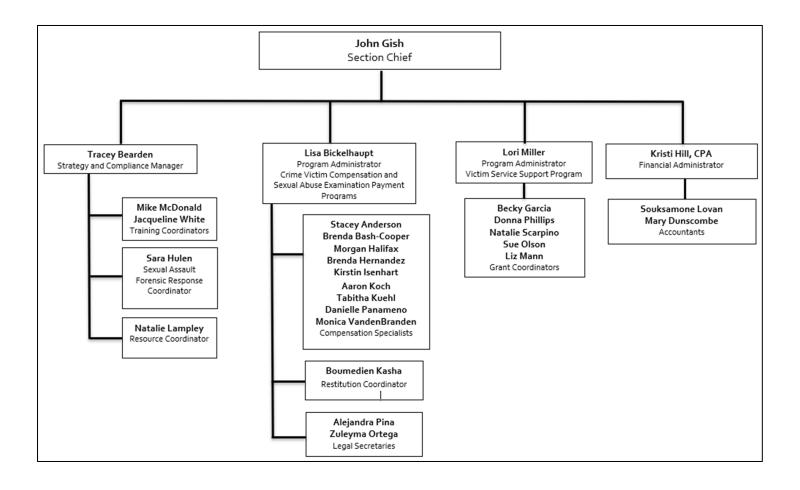
## 13.32 Victim assistance grant programs — annual report.

- 1. a. The department of justice shall compile an annual report relating to the victim assistance grant programs administered under section 13.31, subsections 1, 3, 4, and 6, which shall include all of the following:
- (1) A mission statement and table of organization of the department of justice relating to the victim assistance grant programs, a program summary, and statistics, including but not limited to sources and uses of funds and the numbers of victims served.
- (2) An itemization of out-of-state travel expenses incurred by an employee of the department of justice and an itemization of travel expenses paid to a contractor.
  - (3) An itemization of overtime paid to an employee of the department or a contractor.
  - (4) An itemization of any bonuses paid to an employee of the department or a contractor.
- (5) A summary of expenditures reimbursed through the programs, including but not limited to compensation paid to nonprofit organizations for travel and training expenses, utilities, payroll, benefits, equipment repairs and maintenance, rent, communications, advertising, supplies, insurance, and other direct expenses.
- b. The report shall be provided to the co-chairpersons and ranking members of the joint appropriations subcommittee on the justice system, the governor, and the legislative services agency by January 15, 2015, and each January 15 thereafter.
- 2. The department of justice shall adopt rules to administer claims for victim assistance grants described in subsection 1. The rules shall standardize the claim forms for contractors, including designating a place on the form for an itemization of services provided, mileage incurred, and expenses incurred. The rules shall further specify that the department of justice shall process the claims through the grants enterprise management office.

## I. MISSION STATEMENT.

The Victim Assistance Section delivers essential funding and victim-centered training to support Iowa's survivors of violent crime.

### II. TABLE OF ORGANIZATION.

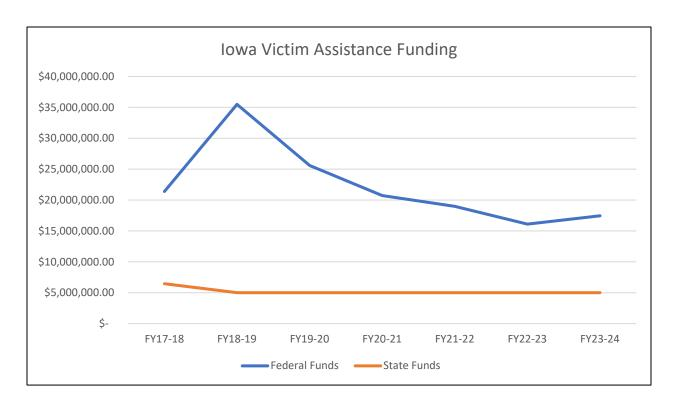


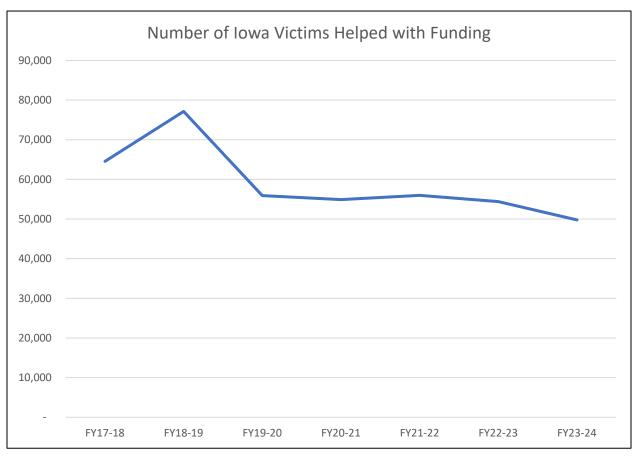
## III. GRANT PROGRAM SUMMARY, STATISTICS, AND SOURCES AND USES OF FUNDS.

The Victim Assistance Section's grant program (the "Program") focuses on effective stewardship of state and federal funds for victim services, law enforcement, and prosecution. The Program's funding also focuses on the provision of technical assistance to crime victim programs on program development, fiscal management and services. Each federal grant program has its own specific purpose and priority areas, as well as designated uses for its funds. Grant funds support organizations and projects that connect crime victims to advocacy services, improve investigations, increase prosecution, and improve medical and court response to Iowa victims. The dollars received are distributed in accordance with the Program's application process to victim service programs and public agencies across the state, including domestic and sexual abuse programs, community anti-violence centers, culturally specific service agencies, as well as law enforcement departments and prosecutor offices. A very small percentage of money from federal grants is used to cover some administrative costs for the Victim Assistance Section.

During fiscal year 2024, the Program funded 118 different projects across Iowa, helping 49,795 victims.

| State and Federal Award Amounts                    | FY 2024      |
|--|--------------|
| State Appropriation                                | \$5,016,708  |
| Federal Sexual Abuse Services Program (SASP)       | \$857,935    |
| Federal STOP Violence Against Women Act (VAWA)     | \$1,908,936  |
| Federal Victims of Crime Act Assistance (VOCA)     | \$13,070,205 |
| Federal Violence Prevention & Services Act (FVPSA) | \$1,609,076  |
| Total State and Federal Funding                    | \$22,462,860 |





| Crime Type   | Number of Victims Receiving Assistance |
|--|--|
| Domestic Abuse, female victim                        | 18,358                                 |
| Domestic Abuse, male victim                          | 1,945                                  |
| Domestic Abuse, child victim                         | 5,668                                  |
| Teen Dating Violence                                 | 86                                     |
| Sexual Abuse, female adult victim                    | 3,941                                  |
| Sexual Abuse, male adult victim                      | 469                                    |
| Sexual Abuse, adolescent victim                      | 2,246                                  |
| Sexual Abuse, child victim                           | 1,906                                  |
| Adult Survivors of Child Sexual Abuse, female victim | 459                                    |
| Adult Survivors of Child Sexual Abuse, male victim   | 102                                    |
| Arson  | 103                                    |
| Assault  | 2,953                                  |
| Bullying   | 1,044                                  |
| Burglary   | 861                                    |
| Child Physical Abuse                                 | 1,105                                  |
| Child Pornography                                    | 61                                     |
| Drunk / Intoxicated Driving                          | 459                                    |
| Elder Abuse  | 151                                    |
| Hate Crime   | 762                                    |
| Human Trafficking, adolescent victim                 | 24                                     |
| Human Trafficking, child victim                      | 97                                     |
| Human Trafficking, adult female victim               | 418                                    |
| Human Trafficking, adult male victim                 | 48                                     |
| Identity Theft and Fraud                             | 967                                    |
| Kidnapping   | 67                                     |
| Mass Violence  | 1,397                                  |
| Robbery  | 304                                    |
| Stalking, Harassment, and Cyber-Stalking             | 1,249                                  |
| Survivors of Homicide, adult                         | 1,927                                  |
| Survivors of Homicide, child                         | 166                                    |
| Terrorism  | 8                                      |
| Violation of Protective Order                        | 241                                    |
| Other  | 203                                    |
| TOTAL  | 49,795                                 |

#### IV. GRANT-FUNDED OUT-OF-STATE TRAVEL EXPENSES FOR FY 24.

Grant funding was not used to fund out-of-state travel expenses for an employee of the Department of Justice. Grantees spent \$7,177.53 for out-of-state travel.

#### V. GRANT-FUNDED OVERTIME FOR FY 24.

Grant funding was not used to pay overtime to any employee of the Department of Justice or contractors. Grant funding was used to pay 3,707.72 overtime hours, totaling \$72,009.69 for grantees for 24/7 shelters and emergency on-call shifts as needed to serve crime victims.

#### VI. GRANT-FUNDED BONUSES FOR FY 24.

Grant funding was not used to pay bonuses to any employee of the Department of Justice or contractors.

## VII. SUMMARY OF EXPENDITURES REIMBURSED THROUGH THE PROGRAM.

Below is a summary of expenditures from projects funded by grants through the Program for fiscal year 2024:

| Cost Category Total FY24         |    | 24 Expenses   |
|----------------------------------|----|---------------|
| Advertising                      | \$ | 23,225.30     |
| Benefits                         | \$ | 3,375,912.04  |
| Client Assistance                | \$ | 1,031,953.44  |
| Communications                   | \$ | 252,712.82    |
| Contractual Services             | \$ | 1,462,917.99  |
| Equipment                        | \$ | 257,486.97    |
| Indirect Costs                   | \$ | 536,574.13    |
| In-State Training                | \$ | 43,420.94     |
| In-State Travel for Services     | \$ | 316,851.21    |
| Insurance                        | \$ | 202,030.81    |
| Other Expenses                   | \$ | 5,173.60      |
| Out of State Travel for Services | \$ | 30,598.54     |
| Payroll                          | \$ | 16,415,298.90 |
| Rent                             | \$ | 491,492.78    |
| Repairs and Maintenance          | \$ | 195,319.48    |
| Supplies                         | \$ | 280,832.73    |
| Utilities                        | \$ | 92,328.15     |
| Grand Total                      | \$ | 25,014,129.83 |